



#### 3861 Fountain Lakes Industrial Drive

St. Charles, Missouri

Building Size: 120,120 SF | Building Availability: 20,000 SF

### **VISIT EQTEXETER.COM**

Building Specifications 300 Pull Pale Columnia Lakes Industria

120,120 SF total building size

• 2000 S/ Milable size

• 1,565 SF +/- office

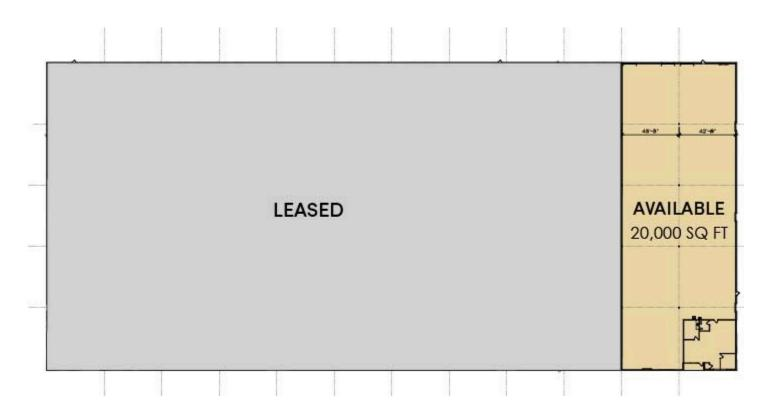
# St. @KlariesigMissouri

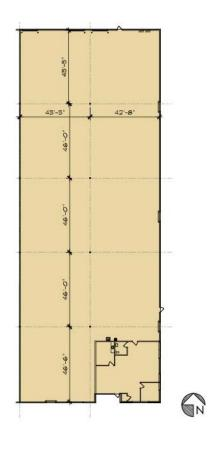
• New LED light fixtures in warehouse (30 FC at 36" AFF) and office Buildings Size: 120,120 SF | 20,000 SF of Industrial Space Available

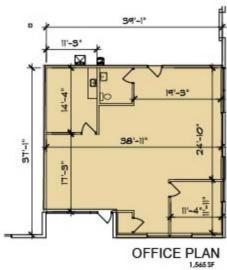
- Rear load configuration
- 3 dock high doors (expandable) with new levelers and seals
- ESFR sprinkler
- 43' x 46' column spacing
- 235' building depth
- 140' truck court depth
- Year Built: 2000
- Located in the desirable Fountain Lakes Business Park, located off of Highway 370 in St. Charles











### 3861 Fountain Lakes Industrial Drive

St. Charles, Missouri

Building Size: 120,120 SF | Building Availability: 20,000 SF

# Location

