



VISIT EQTEXETER.COM

Building Specifications

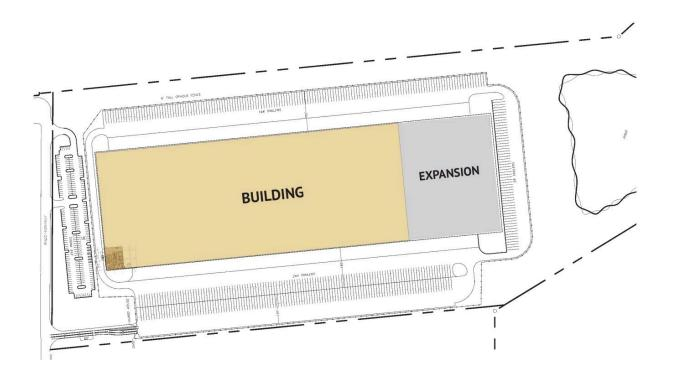
• Fully Leased

Additional Information

- Single Tenant Building With Expansion Capability near I-85 in Northeast Atlanta Bulk Distribution Area
- Expandable to +/- 1,010,200 SF
- 120 fully equipped dock doors (seals, pit levelers, dock lights, gono go lighting, and dock locks)
- 2021 installed forklift charging station
- Fully secured with fencing and guard shack













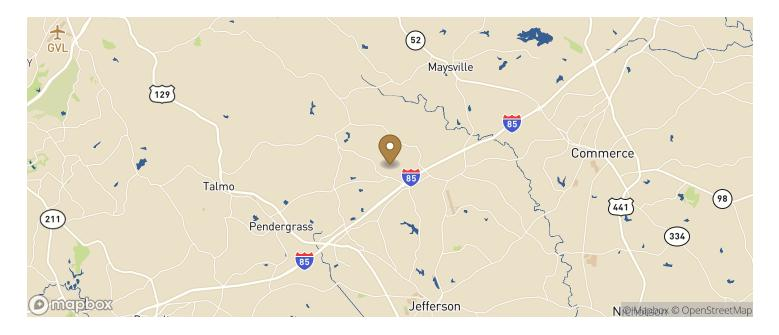








Location



Population

WITHIN 10 MILES	
Total Population	73,022
Total Labor Force	30,401
Unemployment Rate	1.77%
Median Household Income	65,045
Warehouse Employees	2,017
High School Education Or Higher	65.44%