



# 3601-3651 New Town Blvd.

St. Charles, Missouri

Building Size: 175,210 SF | 117,804 SF of Industrial Space Available

**VISIT EQTEXETER.COM** 

Building Size: 175,210 SF | Building Availability: 117,804 SF

## **Building Specifications**

- Industrial space available
- 175,210 SF total building size
- 117,804 SF available size

• Office: 9,146 SF • Year Built: 1999 Clear Height: 28'

• Dock positions: 23 (expandable)

• Drive in Doors: 1 • ESFR sprinkler

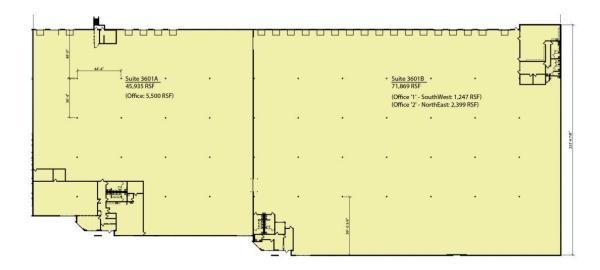
Parking: 146 allocated stalls (1.24/1,000 SF)

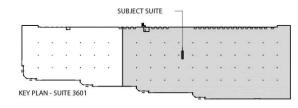
Column Spacing: 40'x45', 60' speed bays

• Located in Fountain Lakes Business Park, located off of Highway 370 in St. Charles









SUITE 3601 TOTAL: DOCKS: DRIVE IN DOCK: OFFICE SF TOTAL: CLEAR HEIGHT: COLUMN SPACING: 24 (EXPANDABLE TO 29)

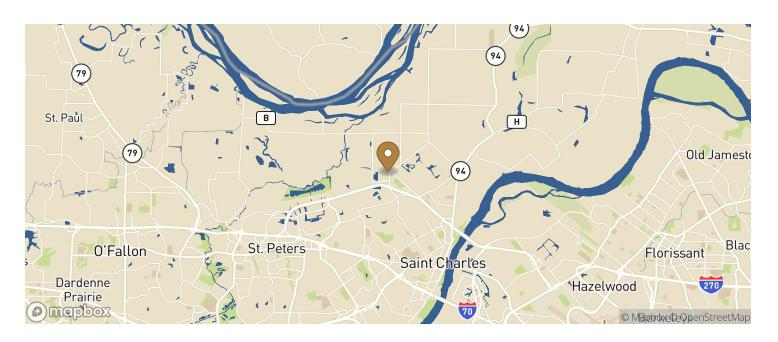
9,146 RSF 28'-0" (AT WAREHOUSE) 44'-4"W x 39'-4"D (TYPICAL) 8" x 8" COLUMNS

#### 3601-3651 New Town Blvd.

St. Charles, Missouri

Building Size: 175,210 SF | Building Availability: 117,804 SF

# Location



## **Transportation**

**Transit** 

Bus, New Town at Fountain Lakes 9 min walk

0.5 miles