



Metro Annex Business Park – Bldg 7

West Valley City, UT

Building Size: 18,654 SF | 15,654 SF of Industrial Space Available

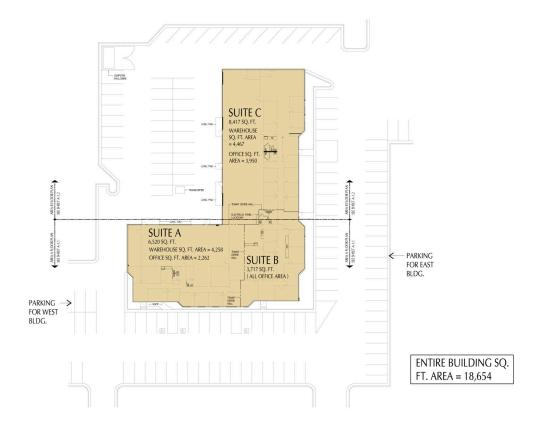
Building Size: 18,654 SF | Building Availability: 15,654 SF

Building Specifications

- Industrial space available
- 18,654 SF total building size
- 15,654 SF available size
- 11,320 SF of office space
- Renovated in 2022
- 1.6 acre site
- 12' to 15' clear height
- 95' truck court depth
- · Rear loading
- 5 drive-in doors
- 95 car parking spaces
- LED lighting





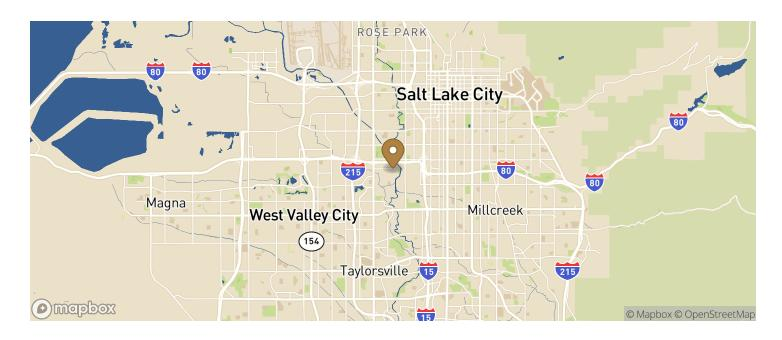


Metro Annex Business Park – Bldg 7

West Valley City, UT

Building Size: 18,654 SF | Building Availability: 15,654 SF

Location



Population

ACCESS AND LABOR FORCE	10 MILES
Total Population	860,062
Total Labor Force	537,150
Unemployment Rate	1.15%
Median Household Income	0
Warehouse Employees	3,153
High School Education Or Higher	60.91%

Transportation

Transit

Rail, River Trail	4 min walk	0.2 miles
Bus, Jordan River Service Center Relief	36 min walk	1.8 miles

Metro Annex Business Park – Bldg 7

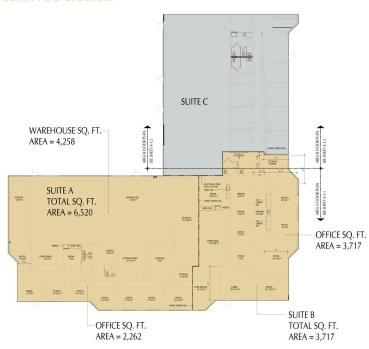
West Valley City, UT

Building Size: 18,654 SF | Building Availability: 15,654 SF





Suite A & B Breakout



Suite C Breakout

